2014 Marine Recreational Fishing Expenditure Survey — Highly Migratory Species

How much do you spend on marine recreational fishing?



Your Response is Important!



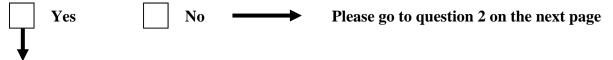
Sponsored by NOAA Fisheries Service

Questions? fishingsurvey@cicresearch.com

Section A: Tackle, Equipment and Durable Fishing-Related Expenses

In this section, we would like to know about your annual expenses related to marine recreational fishing for **all types of finfish**, including both migratory species and non-migratory species. We are interested in your expenses **during the past 12 months** on fishing tackle, fishing-related equipment, and large durable items such as boats, vehicles, and vacation homes.

- "Marine" means open ocean or any portion of a bay, sound, or river that is saltwater or brackish water.
- A day of HMS fishing is *any portion of a day* spent fishing for highly migratory species (HMS). HMS species include tuna, swordfish, sharks, marlin, sailfish, or spearfish.
- Except when asked, please do not include any information for other household members or other fishing party members.
- Please print clearly and mark boxes with an X where appropriate to indicate your response.
- 1. During the past 12 months, did you spend any money on fishing tackle or fishing gear?



- **1a.** Please complete the table below with the amount of money you **PERSONALLY** spent in the past 12 months on the following items of **fishing tackle**.
 - If you spent nothing, please write "0" for that item.
 - In column C, indicate the **percentage of your expense** (from column B) that was spent in the state in where you do most of your HMS fishing (i.e., the state where you launch your boat). (For example, if all expenses of a given type occurred in that state, write "100". If none occurred in that state, write "0".)

In which state do you do most of your HMS fishing? STATE:

• In column D, indicate the **percentage of each item's usage** that was for marine recreational fishing *regardless of the state where you used the item*. (For example, if the item was used 10 days for freshwater fishing and used 10 days for marine fishing (for a total of 20 days of use), write "50%" as the percentage of use for marine fishing.)

(A) Type of Expense	(B) Your Personal Expense	(C) % Spent in the State Where You Do Most of Your HMS Fishing (0-100%)	(D) % of Use for Marine Fishing (0-100%)
Rods, poles, reels and components for rod-making	\$00	%	%
Tackle and gear (lures, hooks, leaders, sinkers, flies and fly tying supplies, fishing line, tackle box- es, nets, knives, gaffs, etc.)	\$00	%	%

- **2.** Please complete the table below with the amount of money you **PERSONALLY** spent in the past 12 months on the following **fishing-related** items.
 - If you spent nothing, please write "0" for that item.
 - In column C, indicate the **percentage of your expense** (from column B) that was spent in the state where you do most of your HMS fishing. (For example, if all expenses of a given type occurred in that state, write "100". If none occurred in that state, write "0".)
 - In column D, indicate the **percentage of each item's usage** that was for marine recreational fishing *regardless of the state where you used the item*. (For example, if the item was used 10 days for freshwater fishing and used 10 days for marine fishing (for a total of 20 days of use), write "50%" as the percentage of use for marine fishing.)

(A) Type of Expense	(B) Your Personal Expense	(C) % Spent in the State Where You Do Most of Your HMS Fishing (0-100%)	(D) % of Use for Marine Fishing (0-100%)
Marine fishing licenses, fishing stamps or fees	\$00	%	%
Special marine fishing clothing (foul weather gear, boots, waders, masks, wetsuits, etc.)	\$00	%	%
Books, magazine, newspaper and electronic subscriptions devoted to recreational fishing	\$00	%	%
Camping equipment (sleeping bags, packs, tents, coolers, etc.)	\$00	%	%
Binoculars, field glasses, etc.	\$00	%	%
Dues or contributions to recreational fishing clubs or organizations	\$00	%	%
Processing or taxidermy fees	\$00	%	%

If you had none of the above expenses, check here:

3. Have you owned a boat t	hat you personal No	-		l fishing in the point of the field of the second sec	-	
3a. How long is the boat you	used most often	for marine recr	eational fishin	g in the past 12	months?Feet	
3b. Is the boat you used mos	t often motorized	l? Yes No	→	Horsepow	/er	
months on boats and bo	3c. Please complete the table below with the amount of money you PERSONALLY spent in the past 12 months on boats and boating accessories that you used for marine recreational fishing. Please include expenses for all boats that you used.					
Type of Expenditure	Personal Expenditure	State Where Expenditure Occurred	Purchase Financed? (check one)	Purchased New or Used? (check one)	Purchased from a Broker/Dealer or Private Party? (check one)	
Purchase of a motor boat(s) and accessories	\$00		YesNo	New Used	Broker/DealerPrivate Party	
Purchase of a non-motorized boat(s) (canoe, kayak)	\$00		Yes Ves	New Used	Broker/Dealer Private Party	
Boat electronics and acces- sories purchased separately from boat(s) (ex: GPS, fish finders, radios, ropes, etc.)	\$00		Yes No	New Used	Broker/Dealer	


from boat(s) (ex: GPS, fish finders, radios, ropes, etc.)		L No	Used	Private Party
Boat and trailer maintenance and repairs	\$00	 	% of repairs dor	ne by you
Boat mooring, storage, and haul out/launch fees	\$00			
Boat insurance	\$00			
Boat and trailer license and registration	\$00			

3d. Thinking about the total usage of your boat(s) used for marine recreational fishing, what percentage of the time in the past 12 months did you use this boat(s) for marine recreational fishing?

_%

3e. Did you sell a boat that you owned in the past 12 months? U Yes No

4. Do you own a vehicle (car, truck, motor home or RV, off-road vehicle, etc.) that you personally used for marine recreational fishing in the past 12 months (for example, do you drive your car to a fishing site or do you use your truck to pull a boat)?



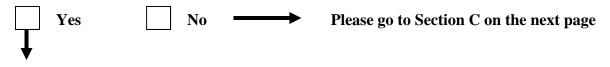
4a. Please complete the table below with the amount of money you **PERSONALLY** spent in the past 12 months on **vehicles** that you used for marine recreational fishing. Please include expenses for all vehicles that you used.

Type of Expenditure	Personal Expenditure	State Where Expenditure Occurred	Purchase Financed? (check one)	Purchase New or Used? (check one)	Purchased from a Broker/Dealer or Private Par- ty? (check one)
Purchase of vehicles used for marine recreational fishing	\$00		Yes No	New Used	Broker/DealerPrivate Party
Repair and maintenance for vehicles used for marine recreational fishing	\$00			_% of repairs do	one by you
Insurance for vehicles used for marine recreational fishing	\$00				
License and registration for vehicles used for marine recreational fishing	\$00				

4b. Thinking about the total usage of your vehicle(s) used for marine recreational fishing, what percentage of the time in the past 12 months did you use this vehicle(s) for marine recreational fishing?

____%

5. Do you own a second home (i.e., cabin, single family home, timeshare, etc.) that you personally used for marine recreational fishing in the past 12 months?



5a. Please complete the table below with the amount of money you **PERSONALLY** spent in the past 12 months on a second home that you used for marine recreational fishing.

Type of Expenditure	Personal Expenditure	State Where Expenditure Occurred	Purchase Financed? (check one)	Purchase New or Used? (check one)	Purchase made with a Real Estate Agent? (check one)
Purchase of second home used for marine recreational fishing	\$00		Yes No	New Used	Yes No
Repair and maintenance for homes used for marine recreational fishing	\$00			% of repair	s done by you
Insurance for homes used for marine recreational fishing	\$00				

5b. Thinking about your total usage of this second home, what percentage of time in the past 12 months did you use this home for marine recreational fishing?

____%

Section B: About You and Your Household

to e	ifferent types of anglers may have different expendit ensure that we have a representative sample of angle ross types of anglers. Your answers are strictly confi	ers, and to see how expenditure patterns vary
In q	questions 1-3 below, please refer to the state in which y	you do most of your HMS fishing.
1a.	During the past 12 months , how many days have you	a spent marine fishing for finfish in this state?
	Number of days (<i>count</i> p	partial days as full days)
1b.	•. In the past 12 months, how many total days did you g (enter zero if you had no HMS trips)	o fishing for highly migratory species in this state?
	Number of days (<i>count</i> p	partial days as full days)
2.	Are you male or female? Male	Female
3.	In what year were you born?	Year)
4.	How many years have you been marine recreational	fishing? (Number of years)
5.	Are you of Hispanic, Latino, or Spanish origin?	
	No , not of Hispanic, Latino, or Spanish Origin	
	Yes, Mexican, Mexican American, Chicano	
	Yes, Puerto Rican	
	Yes, Cuban	
	Yes, another Hispanic, Latino, or Spanish Origin	a
6.	What is your race? (<i>please mark all that apply</i>)	
		Korean
	Black, African American, or Negro	Vietnamese
	American Indian or Alaskan Native	Native Hawaiian
	Asian Indian	Guamanian or Chamorro
	Chinese	Samoan
	Filipino	Other Asian:
	Japanese	Other:

7.	In the past 1	2 months, how	many hours	per week did	you typically	work for pay?
----	---------------	---------------	------------	--------------	---------------	---------------

8. Which of the following categories best describes your household's total annual income before taxes in 2013? (*Please mark only one category*)

Less than \$20,000	\$80,000-\$99,999
\$20,000-\$39,999	\$100,000-\$149,999
\$40,000-\$59,999	\$150,000-\$199,999
\$60,000-\$79,999	\$200,000 or more

- 9. What is the highest level of education you have completed? (*Please mark only one category*)
 - \square 12th Grade or less

☐ High school graduate or GED

Associate or technical school degree or college coursework

Bachelor's degree (ex: BA or BS)

Advanced, professional, or doctoral degree or coursework

Thank You For Completing This Survey!

We appreciate your participation in this survey. If you would like further information on prior surveys or economic information related to marine recreational angling, please visit our website at http://www.st.nmfs.noaa.gov/economics/fisheries/recreational/index.

Please write any additional comments you have in the space below:

OMB Control No. 0648-0693. Expiration Date: 04/30/2017

Public reporting burden for this collection of information is estimated to average 15 minutes per response, including the time for reviewing instructions, searching existing data sources, gathering and maintaining the data needed, and completing and reviewing the collection of information. Send comments regarding this burden estimate or any other suggestions for reducing this burden to Sabrina Lovell, NOAA Fisheries Service, 1315 East-West Hwy., Silver Spring, MD 20910. This is a voluntary survey, and responses are kept confidential as required by section 402(b) of the Magnuson-Stevens Act and NOAA Administrative Order 216-100, Confidentiality of Fisheries Statistics, and will not be released for public use except in aggregate statistical form without identification as to its source. Notwithstanding any other provisions of the law, no person is required to respond to, nor shall any person be subjected to a penalty for failure to comply with, a collection of information subject to the requirements of the Paperwork Reduction Act, unless that collection of information displays a currently valid OMB Control Number.