

# NOAA Technical Memorandum NMFS-SEFSC-690

# CATCH AND BYCATCH IN U.S. SOUTHEAST GILLNET FISHERIES, 2015.

BY

ALYSSA N. MATHERS BETHANY M. DEACY JOHN K. CARLSON



U.S. DEPARTMENT OF COMMERCE
National Oceanic and Atmospheric Administration
National Marine Fisheries Service
Southeast Fisheries Science Center
Panama City Laboratory
3500 Delwood Beach Rd.
Panama City, FL 32408

May 2016



## NOAA Technical Memorandum NMFS-SEFSC-690

## CATCH AND BYCATCH IN U.S. SOUTHEAST GILLNET FISHERIES, 2015

BY

ALYSSA N. MATHERS BETHANY M. DEACY

Riverside Technology, Inc.
National Marine Fisheries Service
Southeast Fisheries Science Center
3500 Delwood Beach Rd.
Panama City, FL 32408

JOHN K. CARLSON

National Marine Fisheries Service Southeast Fisheries Science Center 3500 Delwood Beach Rd. Panama City, FL 32408

U. S. DEPARTMENT OF COMMERCE Penny Pritzker, Secretary

NATIONAL OCEANIC AND ATMOSPHERIC ADMINISTRATION Kathryn Sullivan, Under Secretary for Oceans and Atmosphere

> NATIONAL MARINE FISHERIES SERVICE Eileen Sobeck, Assistant Administrator for Fisheries

> > May 2016

This Technical Memorandum series is used for documentation and timely communication of preliminary results, interim reports, or similar special-purpose information. Although the memoranda are not subject to complete formal review, editorial control, or detailed editing, they are expected to reflect sound professional work.

#### **NOTICE**

The National Marine Fisheries Service (NMFS) does not approve, recommend or endorse any proprietary product or material mentioned in this publication. No reference shall be made to NMFS or to this publication furnished by NMFS, in any advertising or sales promotion which would imply that NMFS approves, recommends, or endorses any proprietary product or proprietary material mentioned herein which has as its purpose any intent to cause directly or indirectly the advertised product to be used or purchased because of this NMFS publication.

This report should be cited as follows:

Mathers, A.N., B.M. Deacy, J.K. Carlson. 2016. Catch and Bycatch in U.S. Southeast Gillnet Fisheries, 2015. NOAA Technical Memorandum NMFS-SEFSC-690. 30 p.

This report will be posted on the SEFSC Panama City Laboratory website at URL: http://www.sefsc.noaa.gov/labs/panama/ob/gillnet.htm

Copies may be obtained by writing:

John Carlson, Ph.D.
Research Fishery Biologist
National Marine Fisheries Service
Panama City Laboratory
3500 Delwood Beach Rd.
Panama City, FL 32408
Voice: 850-234-6541 ext. 221

FAX: 850-235-3559

### Introduction

The Southeast Gillnet Observer Program has adapted to the changes of the Florida-Georgia shark gillnet fishery since the program began in 1993 (e.g. Carlson and Bethea 2007 and references therein, Mathers et al. 2015). There are currently about 500 total directed and incidental shark permits issued for the southeastern U.S. Atlantic coast and Gulf of Mexico, while the number of gillnet fishers changes from year to year. Gillnet effort targeting large coastal (LCS) and small coastal (SCS) sharks, has declined in recent years as a result of Amendments 2 and 3 to the Consolidated Atlantic Highly Migratory Species Fishery Management Plan (NMFS 2007, 2010). Fishers have consequently increased effort targeting finfish, including Spanish mackerel *Scomberomorus maculatus*, king mackerel *Scomberomorus cavalla*, and bluefish *Pomatomus saltatrix*, with varying types of gillnet gear. However, a small amount of shark targeted gillnet effort continues to be observed. The Southeast Gillnet Observer Program, in its continuing efforts to adapt to the fishery, currently covers anchored (sink and stab), strike, or drift gillnet fishing regardless of target by vessels that fish from Florida to North Carolina and the Gulf of Mexico year-round.

Herein, we summarize fishing effort and catch and bycatch in these fisheries during January 2015 - December 2015, collectively referred to as '2015'.

#### Methods

Observer protocol

Vessels were randomly selected on a quarterly basis (January, April, July, and October) from a pool of vessels that had reported fishing with gillnet gear during the same quarter in the previous year in the NMFS Coastal Fisheries Logbook. Selection letters notifying permit holders

of required observer coverage were issued via U.S. Certified mail approximately one month prior to the upcoming selection period. Receipt of selection letters was confirmed via signature upon acceptance by the permit holder or their proxy. Once the permit holder received the selection letter, he or she was required to make contact with the observer coordinator and indicate intent to fish during the upcoming selection period. Contact was usually made by phone, and the observer coordinator gathered information concerning the vessel's name, captain, contact persons and phone numbers, communications and safety equipment available aboard the vessel, and information about the vessel's location, dates, and times of departure and return. Additional information collected included whether the vessel was active in another fishery, under repair, or no longer fishing. Upon notification of the intention to fish, the observer coordinator deployed an observer to the reported port of departure of the permit holder's vessel. Because gillnet trips are generally 24 hours or less (from the time of departure from port to the time of return), the observer remained assigned to the vessel for a minimum of 3 trips.

Observations were made as the net was hauled aboard. The haul target species was determined by the captain and recorded by the observer. The observer remained on the deck of the vessel in a position with an unobstructed view and recorded species and numbers of individuals caught. When species identification was questionable, the crew stopped hauling so that the observer could examine the animal(s) for positive identification. Status (alive or dead when boated) of individuals was recorded, and disposition of individuals brought onboard was recorded as kept, discarded alive, or discarded dead. Fork lengths (cm FL) were estimated for the entire catch. When time permitted after the haulback was complete, observers directly measured a random group of 10 individuals from each species for fork length (FL, measured on a straight line) in cm. Sex (sharks only) was determined when possible. Biological samples (e.g. otoliths,

vertebrae, reproductive organs, stomach), when taken, were removed and placed on ice after collection. Data and samples were submitted to the NMFS Southeast Fisheries Science Center (SEFSC) Panama City staff immediately upon completion of observed trips. The data were entered and proofed by SEFSC staff, examined by NMFS/SEFSC Sustainable Fisheries Division staff, and reviewed with observer contract staff to resolve any questions.

### **Results**

A total of 225 sets comprising various gillnet fisheries were observed in 2015. Set locations ranged from North Carolina to the Florida Keys in the Atlantic Ocean and the Gulf of Mexico (Figures 1-5). Location-specific reports of trips cannot be documented herein due to vessel confidentiality laws, therefore observations are summarized by gear type. Weights for shark and teleost catch referenced herein (Tables 7 and 8) were back-calculated using estimated length (cm FL) measurements and length-weight conversions (Wigley et al. 2003; NMFS, unpublished data).

### Drift gillnet fishery

There were no trips observed in the drift gillnet fishery in 2015.

# Strike gillnet fishery

A total of 3 gillnet vessels were observed making 5 strike sets on 8 trips in 2015. These vessels targeted king mackerel exclusively. Vessels fished with nets ranging 137.2 - 731.5 m (450 - 2400 ft) long, net depths of 27.4 - 30.2 m (90.0 - 99.0 ft) and 12.1 cm (4.75 in) stretched mesh size. Set duration averaged 0.03 hr (0.01 S.D.). Hauls averaged 0.93 hr (0.32 S.D.). The

entire fishing process (time net was first set until time haul back was completed) averaged 5.09 hr (1.54 S.D.). Sets were made in waters averaging 20.4 m (1.2 S.D.) deep. The distribution of observed strike gillnet fishing effort is illustrated in Figure 1.

## Observed strike gillnet fishery catches

Catch composition by number of all king mackerel targeted sets was 99.70 % teleosts, 0.29 % invertebrates, and 0.01 % elasmobranchs (Table 1). Catch was almost completely composed of king mackerel (99.71 %). Other catch by number included red grouper, *Epinephelus morio* (0.12 %), and little tunny, *Euthynnus alletteratus*, (0.10 %). Shark catch by number and weight was exclusively blacktip shark, *Carcharhinus limbatus*, (100.00 %). Catches by weight of commercially important teleosts are given in Table 8.

# Average size from strike gillnet sets

Average (S.D.) fork lengths of teleosts caught in king mackerel targeted sets was 76.0 cm (8.1) for king mackerel. There were no sharks directly measured in strike gillnet sets. The average (S.D.) lengths of teleosts ( $n \ge 5$ ) measured in king mackerel targeted sets can be found in Table 10.

## Sink gillnet fishery

A total of 66 trips totaling 220 sink net sets on 21 vessels were observed in 2015. Trips were made targeting one or more of the following: Spanish mackerel, Southern kingfish, *Menticirrhus americanus*, spiny dogfish, *Squalus acanthias*, mixed teleosts (including king

mackerel, bluefish, Atlantic cutlassfish, *Trichiurus lepturus*), and mixed sharks (including smooth dogfish, *Mustelus canis*, sharks, and blacknose shark.

Spanish mackerel targeted sink gillnet

Thirty six observed trips were made on 14 vessels for a total of 131 sink gillnet sets targeting Spanish mackerel. Vessels fished with nets ranging 91.4 – 731.5 m (150 - 2400 ft) long, net depths of 2.7 – 7.4 m (6.0 – 16.0 ft) and stretched mesh sizes 7.6 – 8.9 cm (2.5 – 3.625 in). Set duration averaged 0.07 hr (0.06 S.D.). Hauls averaged 0.48 hr (0.57 S.D.). The entire fishing process (time net was first set until time haul back was completed) averaged 1.58 hr (1.35 S.D.). Sets were made in waters averaging 6.6 m (3.3 S.D.) deep. Observed Spanish mackerel targeted sink gillnet fishing effort is illustrated in Figure 2. Fifty-two sets were excluded due to vessel confidentiality.

Observed Spanish mackerel targeted sink gillnet catches

Catch composition by number of all Spanish mackerel targeted sets was 97.45 % teleosts, 1.62 % elasmobranchs, 0.89 % invertebrates, 0.04 % batoids, and 0.01 marine mammals (Table 2). By number, shark catch was made up of Atlantic sharpnose shark, *Rhizoprionodon terraenova* (57.95 %), bonnethead shark, *Sphyrna tiburo* (24.43 %), and blacktip shark, (6.25 %). By weight the shark catch was made up of sandbar shark, *Carcharhinus plumbeus*, (33.66 %), followed by Atlantic sharpnose shark (26.98 %) and blacktip shark (15.42 %). Catches by weight of sharks are given in Table 7. Spanish mackerel made up 63.55 % of the teleost catch by number, followed by Atlantic menhaden, *Brevoortia tyranus* (11.91 %), bluefish (10.92 %), and

Atlantic bumper, *Chloroscombrus chrysurus* (3.07 %). Catches by weight of commercially important teleosts can be found in Table 8.

Average size from Spanish mackerel targeted sets

Average (S.D.) fork lengths of sharks caught in Spanish mackerel targeted sets ranged from 35.0 cm (0.0) for shortfin make shark, *Isurus oxyrinchus*, to 85.5 cm (24.8) for bonnethead shark. The average (S.D.) lengths of sharks measured by target can be found in Table 9. Average (S.D.) fork lengths of teleosts caught in Spanish mackerel targeted sets ranged from 12.8 cm (2.0) for harvestfish *Chaetodipterus faber*, to 113.5 cm (3.5) for houndfish, *Tylosurus crocodilus*. Average (S.D.) lengths of teleosts ( $n \ge 5$ ) measured by target can be found in Table 10.

Protected resources interactions from Spanish mackerel targeted sets

One interaction with protected resources was documented in 131 sets observed targeting Spanish mackerel with sink gillnets in 2015. One bottlenose dolphin, *Tursiops truncatus*, was caught and released alive (0.01 % of the total catch; Table 2).

Southern kingfish targeted sink gillnet

Seven observed trips were made on 4 vessels for a total of 34 sink gillnet sets targeting Southern kingfish. Vessels fished with nets ranging 228.6 - 365.8 m (750 - 1200 ft) long, net depths of 1.5 - 4.3 m (5.0 - 14.0 ft) and stretched mesh sizes 3.2 - 8.3 cm (1.25 - 3.25 in). Set duration averaged 2.10 hr (5.02 S.D.). Hauls averaged 0.57 hr (0.39 S.D.). The entire fishing process (time net was first set until time haul back was completed) averaged 10.44 hr (11.42

S.D.). Sets were made in waters averaging 11.2 m (2.7 S.D.) deep. Observed southern kingfish targeted sink gillnet fishing effort is illustrated in Figure 3.

Observed southern kingfish targeted sink gillnet catches

Catch composition by number of all southern kingfish targeted sets was 98.36 % teleosts, 1.60 % elasmobranchs, 0.02 % batoids, and 0.02 % sea birds. (Table 3). By number, shark catch was made up of Atlantic sharpnose shark, *Rhizoprionodon terraenovae* (55.43 %), spiny dogfish (40.43 %), and smooth dogfish (13.03 %). By weight the shark catch was made up of Atlantic sharpnose shark (62.42 %), followed by spiny dogfish (30.12 %) and smooth dogfish (7.41 %). Catches by weight of sharks are given in Table 7. Southern kingfish made up 36.65 % of the teleost catch by number, followed by Atlantic menhaden (26.12 %), and Atlantic bumper (22.81 %). Catches by weight of commercially important teleosts can be found in Table 8.

Average size from southern kingfish targeted sets

Average (S.D.) fork lengths of sharks caught in southern kingfish targeted sets ranged from 26.0 cm (0.0) for blacktip shark to 51.0 cm (3.6) for smooth dogfish. The average (S.D.) lengths of sharks measured by target can be found in Table 9. Average (S.D.) fork lengths of teleosts caught in southern kingfish targeted sets ranged from 15.1 cm (0.7) for harvestfish, to 67.8 cm (3.7) for little tunny. Average (S.D.) lengths of teleosts ( $n \ge 5$ ) measured by target can be found in Table 10.

Protected resources interactions from southern kingfish targeted sets

One interaction with protected resources was documented in 34 sets observed targeting southern kingfish with sink gillnets in 2015. One brown pelican, *Pelecanus occidentalis*, was caught and released alive (0.02 % of the total catch; Table 2).

## Spiny dogfish targeted sink gillnet

Eight observed trips were made on 3 vessels for a total of 9 sink gillnet sets targeting spiny dogfish. Vessels fished with nets ranging 274.3 – 365.8 m (900 - 1200 ft) long, a net depth of 6.4 m (21.0 ft) and a stretched mesh size of 12.7 cm (5.0 in). Set duration averaged 0.09 hr (0.02 S.D.). Hauls averaged 1.47 hr (1.11 S.D.). The entire fishing process (time net was first set until time haul back was completed) averaged 4.23 hr (1.45 S.D.). Sets were made in waters averaging 16.5 m (3.8 S.D.) deep. Observed spiny dogfish targeted sink gillnet fishing effort is illustrated in Figure 4.

# Observed spiny dogfish targeted sink gillnet catches

Catch composition by number of all spiny dogfish targeted sets was 92.71 % elasmobranchs, 6.96 % batoids, and 0.33 % teleosts (Table 4). By number, shark catch was made up of spiny dogfish (94.16 %), sandbar shark (2.81 %), and smooth dogfish (1.36 %). By weight the shark catch was made up of spiny dogfish (86.14 %), followed by sandbar shark (6.36 %) and sand tiger shark, *Carcharhias taurus* (4.89 %). Catches by weight of sharks are given in Table 7. Atlantic menhaden made up 50.00 % of the teleost catch by number, followed by monkfish anglerfish (*Lophius sp.*) with 25.00 %. Catches by weight of commercially important teleosts can be found in Table 8.

Average size from spiny dogfish targeted sets

Average (S.D.) fork lengths of sharks caught in spiny dogfish targeted sets ranged from 52.7 cm (5.3) for smooth dogfish to 70.0 cm (0.0) for tiger shark, *Galeocerdo cuvier*. The average (S.D.) lengths of sharks measured by target can be found in Table 9. Average (S.D.) fork lengths of teleosts caught in spiny dogfish targeted sets ranged from 33.0 cm (0.0) for Atlantic menhaden, to 52.0 cm (0.0) for remora, *Remora remora*. Average (S.D.) lengths of teleosts ( $n \ge 5$ ) measured by target can be found in Table 10.

### Mixed teleost targeted sink gillnet

Nine observed trips were made on 5 vessels for a total of 24 sink gillnet sets. Vessels fished with nets 45.7 - 731.5 m (150 - 2400 ft) long, net depths of 4.3 - 5.2 m (14.0 - 17.0 ft) and stretched mesh sizes 8.0 - 12.7 cm (3.13 - 5.0 in). Set duration averaged 0.07 hr (0.03 S.D.). Hauls averaged 0.94 hr (0.60 S.D.). The entire fishing process (time net was first set until time haul back was completed) averaged 2.59 hr (1.47 S.D.). Sets were made in waters averaging 10.1 m (1.5 S.D.) deep. Observed mixed teleost targeted sink gillnet fishing effort is illustrated in Figure 5.

### Observed mixed teleost targeted sink gillnet catches

Catch composition by number of all mixed teleost targeted sets was 91.24 % teleosts, 8.67 % elasmobranchs, and 0.08 % batoids (Table 5). By number, shark catch was comprised of Atlantic sharpnose shark (93.20 %), bonnethead shark (2.91 %), and blacktip shark (1.94 %). By weight the shark catch was Atlantic sharpnose shark (63.87 %), sand tiger shark (24.11 %), and blacktip shark (8.38 %). (Table 7). Bluefish made up 29.58 % of the teleost catch, by number,

followed by Atlantic cutlassfish (16.34 %), and Spanish mackerel (13.34 %). Catches by weight of commercially important teleosts can be found in Table 8.

Average size from mixed teleost targeted sets

Average (S.D.) fork lengths of sharks caught in mixed teleost targeted sets ranged from 52.5 cm (4.3) for Atlantic sharpnose shark to 83.0 cm (6.4) for blacktip shark. The average (S.D.) lengths of sharks measured by target can be found in Table 9. Average (S.D.) fork lengths of teleosts caught in mixed teleost targeted sets ranged from 14.0 cm (0.0) for lookdown, *Selene vomer*, to 78.4 cm (5.3) for Atlantic cutlassfish (Table 10).

# Mixed shark targeted sink gillnet

Nine observed trips were made on 4 vessels for a total of 22 sink gillnet sets. Vessels fished with nets 45.7 – 1097.3 m (150 – 3600 ft) long, net depths of 4.3 – 11.4 m (14.0 – 37.5 ft) and stretched mesh sizes 12.7 – 19.1 cm (5.0 – 7.5 in). Set duration averaged 0.11 hr (0.01 S.D.). Hauls averaged 2.76 hr (0.24 S.D.). The entire fishing process (time net was first set until time haul back was completed) averaged 6.76 hr (0.62 S.D.). Sets were made in waters averaging 18.7 m (1.16 S.D.) deep. Observed mixed shark targeted sets could not be illustrated due to vessel confidentiality.

Observed mixed shark targeted sink gillnet catches

Catch composition by number of all mixed shark targeted sets was 92.12 % elasmobranchs, 3.40 % invertebrates, 2.65 % batoids, and 1.82 % teleosts (Table 6). By number, shark catch was comprised of Atlantic sharpnose shark (59.86 %), blacknose shark (25.74 %),

and smooth dogfish (5.58 %). By weight the shark catch was spinner shark, *Carcharhinus brevipinna* (44.84 %), blacknose shark (23.28 %), and Atlantic sharpnose shark (22.37 %), (Table 7). Southern kingfish made up 54.55 % of the teleost catch, by number, followed by cobia, *Rachycenton canadum* (22.72 %). Catches by weight of commercially important teleosts can be found in Table 8.

Average size from mixed shark targeted sets

Average (S.D.) fork lengths of sharks caught in mixed shark targeted sets ranged from 55.3 cm (7.6) for smooth dogfish, to 110.0 cm (5.7) for finetooth shark, *Carcharhinus isodon*. The average (S.D.) lengths of sharks measured by target can be found in Table 9. Average (S.D.) fork lengths of teleosts caught in mixed shark targeted sets ranged from 24.5 cm (3.1) for southern kingfish, to 56.0 cm (3.6) for cobia (Table 10).

#### **Discussion**

The trend of declining effort in the LCS targeted gillnet fishery continued to be observed in 2015. Strike gillnet gear was observed exclusively in teleost (king mackerel) targeted sets. The majority of sink gillnet fishers continued to target teleost species. Incidental take of protected species remained a rare occurrence, with one incidental take of a bottlenose dolphin and one incidental take of a brown pelican observed in 2015. The SGOP continues to monitor catch and bycatch as the southeast US gillnet fishery continues to adapt to changing regulations.

## Acknowledgments

The following observers were responsible for collection of data for this report: A.

Santiago, B. Anderson, B. Deacy, H. Wood, K. Overly, M. Cochran, J. Lange, M. Lee, and S. Gulak.

### References

- Carlson, J.K. and D.M. Bethea. 2007. Catch and bycatch in the shark gillnet fishery: 2005-2006. NOAA Technical Memorandum NMFS-SEFSC-552, 26 p.
- Mathers, A.N., B.M. Deacy, J.K. Carlson. 2015. Catch and Bycatch in U.S. Southeast Gillnet Fisheries, 2014. NOAA Technical Memorandum NMFS-SEFSC-675. 24 p.
- National Marine Fisheries Service (NMFS). 2007. Amendment 2 to the Consolidated Atlantic Highly Migratory Species Fishery Management Plan. NOAA/NMFS, Office of Sustainable Fisheries, Highly Migratory Species Management Division, Silver Spring, MD. 726 p.
- National Marine Fisheries Service (NMFS). 2010. Amendment 3 to the Consolidated Atlantic Highly Migratory Species Fishery Management Plan. NOAA/NMFS, Office of Sustainable Fisheries, Highly Migratory Species Management Division, Silver Spring, MD. 632 p.
- Wigley, S.E., McBride, H.M., and N.J. McHugh. 2003. Length-Weight Relationships for 74 Fish Species Collected during NEFSC Research Vessel Bottom Trawl Surveys, 1992-99. NOAA Technical Memorandum NMFS-NE-171, 36 p.

Table 1. Total strike gillnet catch from king mackerel targeted sets by species and species disposition in order of decreasing abundance for all observed trips, 2015. Catch disposition is by percent kept (Kept %), percent discarded alive (D.A. %), and percent discarded dead (D.D. %).

		Total Number	Kept	D.A.	D.D.
Species Caught	<b>Common Name</b>	Caught	%	<b>%</b>	%
Scomberomorus cavalla	King mackerel	8801	99.8	0.0	0.3
Anthozoa	Coral	23	0.0	0.0	100.0
Epinephelus morio	Red grouper	11	9.1	54.6	36.4
Euthynnus alletteratus	Little tunny	9	77.8	0.0	22.2
Anisotremus virginicus	Porkfish	2	0.0	0.0	100.0
Asteroidea	Sea stars	2	0.0	100.0	0.0
Lachnolaimus maximus	Hogfish	2	0.0	50.0	50.0
Carcharhinus limbatus	Blacktip shark	1	0.0	0.0	100.0
Mollusca	Molluscs	1	0.0	100.0	0.0
Monacanthidae	Filefishes	1	0.0	100.0	0.0
Scomberomorus maculatus	Spanish mackerel	1	100.0	0.0	0.0

Table 2. Total sink gillnet catch from Spanish mackerel targeted sets by species and species disposition in order of decreasing abundance for all observed trips, 2015. Catch disposition is by percent kept (Kept %), percent discarded alive (D.A. %), and percent discarded dead (D.D. %).

		Total Number	Kept	D.A.	D.D.
Species Caught	Common Name	Caught	%	%	<b>%</b>
Scomberomorus maculatus	Spanish mackerel	6741	99.1	0.0	0.9
Brevoortia tyranus	Atlantic menhaden	1263	9.7	20.8	69.4
Pomatomus saltatrix	Bluefish	1158	98.2	1.0	0.8
Chloroscombrus chrysurus	Atlantic bumper	326	79.5	6.8	13.8
Caranx crysos	Bluerunner jack	235	100.0	0.0	0.0
Brevoortia sp.	Menhadens	184	38.0	43.5	18.5
Brevoortia patronus	Gulf menhaden	172	15.1	72.1	12.8
Rhizoprionodon terraenovae	Atlantic sharpnose shark	102	1.0	76.5	22.6
Peprilus alepidotus	Harvestfish	71	81.7	18.3	0.0
Lagodon rhomboides	Pinfish	66	0.0	100.0	0.0
Bagre marinus	Gafftopsail catfish	65	0.0	70.8	29.2
Scyphozoa	Jellyfish	65	0.0	100.0	0.0
Calamus arctifrons	Grass porgy	48	0.0	100.0	0.0
Sphyrna tiburo	Bonnethead shark	43	0.0	51.2	48.8
Cynoscion nothus	Silver seatrout	36	0.0	72.2	27.8
Selene setapinnis	Moonfish	28	78.6	17.9	3.6
Peprilus triacanthus	Atlantic butterfish	27	48.2	51.9	0.0
Brevoortia smithi	Yellowfin menhaden	26	0.0	65.4	34.6
Larimus fasciatus	Banded drum	24	0.0	20.8	79.2
Callinectes sapidus	Blue crab	21	0.0	100.0	0.0
Caranx hippos	Crevalle jack	21	95.2	4.8	0.0
Menticirrhus americanus	Southern kingfish	21	100.0	0.0	0.0
Cynoscion regalis	Weakfish seatrout	17	47.1	23.5	29.4
Trachinotus carolinus	Florida pompano	13	100.0	0.0	0.0
Carcharhinus limbatus	Blacktip shark	11	54.6	18.2	27.3
Cynoscion nebulosus	Spotted seatrout	11	63.6	36.4	0.0
Mustelus canis	Smooth dogfish	9	0.0	100.0	0.0
Elops saurus	Ladyfish	7	100.0	0.0	0.0
Leiostomus xanthurus	Spot	7	85.7	14.3	0.0
Carcharhinus plumbeus	Sandbar shark	6	0.0	100.0	0.0
Dendrobranchia	Shrimp	6	100.0	0.0	0.0
Menticirrhus littoralis	Gulf kingfish	6	100.0	0.0	0.0
Synodus foetens	Inshore lizardfish	5	0.0	40.0	60.0
Euthynnus alletteratus	Little tunny	4	100.0	0.0	0.0
Monacanthidae	Filefishes	4	0.0	100.0	0.0
Chilomycterus schoepfi	Striped burrfish	3	0.0	100.0	0.0
Dasyatis americana	Southern stingray	3	0.0	100.0	0.0
Majidae	Spider crabs	3	0.0	100.0	0.0
Pogonias cromis	Black drum	3	0.0	100.0	0.0
Scomberomorus cavalla	King mackerel	3	0.0	0.0	100.0

Carcharhinus brevipinna	Spinner shark	2	50.0	50.0	0.0
Paralichthys albigutta	Gulf flounder	2	100.0	0.0	0.0
Tylosurus crocodilus	Houndfish	2	100.0	0.0	0.0
Archosargus probatocephalus	Sheepshead	1	100.0	0.0	0.0
Arius felis	Hardhead catfish	1	0.0	100.0	0.0
Carcharhinus acronotus	Blacknose shark	1	0.0	100.0	0.0
Carcharhinus isodon	Finetooth shark	1	0.0	100.0	0.0
Carcharhinus obscurus	Dusky shark	1	0.0	100.0	0.0
Chaetodipterus faber	Spadefish	1	0.0	100.0	0.0
Decapoda	Crab	1	0.0	100.0	0.0
Echeneis neucratoides	Whitefin sharksucker	1	0.0	100.0	0.0
Lactophrys ouadricornis	Scrawled cowfish	1	0.0	100.0	0.0
Micropogonias undulatus	Atlantic croaker	1	100.0	0.0	0.0
Opisthonema oglinum	Atlantic thread herring	1	0.0	0.0	100.0
Penaeidae	Shrimp Penaeid	1	100.0	0.0	0.0
Rachycentron canadum	Cobia	1	0.0	100.0	0.0
Raja eglanteria	Clearnose skate	1	0.0	100.0	0.0
Tursiops truncatus	Bottlenose dolphin	1	0.0	100.0	0.0

Table 3. Total sink gillnet catch from southern kingfish targeted sets by species and species disposition in order of decreasing abundance for all observed trips, 2015. Catch disposition is by percent kept (Kept %), percent discarded alive (D.A. %), and percent discarded dead (D.D. %).

		Total Number	Kept	D.A.	D.D.
<b>Species Caught</b>	<b>Common Name</b>	Caught	%	%	%
Menticirrhus americanus	Southern kingfish	2068	95.8	0.0	4.2
Brevoortia tyranus	Atlantic menhaden	1474	66.4	7.5	26.1
Peprilus triacanthus	Atlantic butterfish	1287	98.5	1.0	0.5
Micropogonias undulatus	Atlantic croaker	506	99.0	0.0	1.0
Larimus fasciatus	Banded drum	80	0.0	93.8	6.3
Leiostomus xanthurus	Spot	67	100.0	0.0	0.0
Rhizoprionodon terraenovae	Atlantic sharpnose shark	51	0.0	66.7	33.3
Pomatomus saltatrix	Bluefish	39	97.4	0.0	2.6
Cynoscion regalis	Weakfish seatrout	35	60.0	20.0	20.0
Peprilus alepidotus	Harvestfish	31	100.0	0.0	0.0
Lagodon rhomboides	Pinfish	30	0.0	100.0	0.0
Squalus acanthias	Spiny dogfish	28	0.0	78.6	21.4
Euthynnus alletteratus	Little tunny	22	100.0	0.0	0.0
Mustelus canis	Smooth dogfish	12	25.0	16.7	58.3
Scomberomorus maculatus	Spanish mackerel	3	100.0	0.0	0.0
Carcharhinus limbatus	Blacktip shark	1	0.0	0.0	100.0
Pelecanus occidentalis	Brown pelican	1	0.0	100.0	0.0
Raja eglanteria	Clearnose skate	1	0.0	100.0	0.0
Tetraodontidae	Puffer family	1	0.0	100.0	0.0

Table 4. Total sink gillnet catch from spiny dogfish targeted sets by species and species disposition in order of decreasing abundance for all observed trips, 2015. Catch disposition is by percent kept (Kept %), percent discarded alive (D.A. %), and percent discarded dead (D.D. %).

		<b>Total Number</b>	Kept	D.A.	D.D.
Species Caught	Common Name	Caught	<b>%</b>	<b>%</b>	<b>%</b>
Squalus acanthias	Spiny dogfish	2145	99.9	0.0	0.1
Raja eglanteria	Clearnose skate	160	0.0	100.0	0.0
Carcharhinus plumbeus	Sandbar shark	64	0.0	100.0	0.0
Mustelus canis	Smooth dogfish	31	0.0	90.3	9.7
Sphyrna lewini	Scalloped hammerhead shark	13	0.0	92.3	7.7
Dasyatis americana	Southern stingray	11	0.0	100.0	0.0
Carcharhias taurus	Sand tiger shark	10	0.0	100.0	0.0
Rhizoprionodon terraenovae	Atlantic sharpnose shark	6	0.0	66.7	33.3
Squatina dumeril	Atlantic angel shark	5	0.0	100.0	0.0
Brevoortia tyranus	Atlantic menhaden	4	0.0	0.0	100.0
Carcharhinus brevipinna	Spinner shark	2	0.0	100.0	0.0
Lophius sp.	Monkfish anglerfish	2	100.0	0.0	0.0
Archosargus probatocephalus	Sheepshead	1	100.0	0.0	0.0
Galeocerdo cuvier	Tiger shark	1	0.0	100.0	0.0
Remora remora	Remora	1	0.0	100.0	0.0
Sphyrna tiburo	Bonnethead shark	1	0.0	100.0	0.0

Table 5. Total sink gillnet catch from mixed teleosts targeted sets by species and species disposition in order of decreasing abundance for all observed trips, 2015. Catch disposition is by percent kept (Kept %), percent discarded alive (D.A. %), and percent discarded dead (D.D. %).

		Total Number	Kept	D.A.	D.D.
Species Caught	<b>Common Name</b>	Caught	%	%	<b>%</b>
Pomatomus saltatrix	Bluefish	641	99.1	0.3	0.6
Trichiurus lepturus	Atlantic cutlassfish	354	96.9	0.6	2.5
Scomberomorus maculatus	Spanish mackerel	289	99.3	0.0	0.7
Brevoortia smithi	Yellowfin menhaden	279	0.0	19.7	80.3
Chloroscombrus chrysurus	Atlantic bumper	252	100.0	0.0	0.0
Rhizoprionodon terraenovae	Atlantic sharpnose shark	192	1.6	58.3	40.1
Caranx crysos	Bluerunner jack	157	98.7	0.0	1.3
Euthynnus alletteratus	Little tunny	47	97.9	2.1	0.0
Scomberomorus cavalla	King mackerel	45	97.8	0.0	2.2
Caranx hippos	Crevalle jack	34	100.0	0.0	0.0
Elops saurus	Ladyfish	16	100.0	0.0	0.0
Diplectrum formosum	Sand perch	11	100.0	0.0	0.0
Selene setapinnis	Moonfish	9	100.0	0.0	0.0
Sphyrna tiburo	Bonnethead shark	6	0.0	50.0	50.0
Bagre marinus	Gafftopsail catfish	5	0.0	100.0	0.0
Rachycentron canadum	Cobia	5	60.0	20.0	20.0
Carcharhinus limbatus	Blacktip shark	4	100.0	0.0	0.0
Lutjanus griseus	Gray snapper	4	0.0	75.0	25.0
Chaetodipterus faber	Spadefish	3	0.0	100.0	0.0
Menticirrhus americanus	Southern kingfish	3	100.0	0.0	0.0
Carcharhias taurus	Sand tiger shark	2	0.0	100.0	0.0
Remora remora	Remora	2	0.0	50.0	50.0
Seriola zonata	Banded rudderfish	2	0.0	100.0	0.0
Tylosurus crocodilus	Houndfish	2	100.0	0.0	0.0
Archosargus probatocephalus	Sheepshead	1	0.0	100.0	0.0
Bothus lunatus	Peacock flounder	1	0.0	100.0	0.0
Carcharhinus acronotus	Blacknose shark	1	0.0	100.0	0.0
Carcharhinus isodon	Finetooth shark	1	0.0	100.0	0.0
Dasyatis americana	Southern stingray	1	0.0	100.0	0.0
Echeneis naucrates	Sharksucker	1	0.0	100.0	0.0
Mugil cephalus	Striped mullet	1	100.0	0.0	0.0
Rhinoptera bonasus	Cownose ray	1	0.0	100.0	0.0
Selene vomer	Lookdown	1	0.0	0.0	100.0
Sphyraena barracuda	Great barracuda	1	0.0	0.0	100.0
Synodus foetens	Inshore lizardfish	1	0.0	0.0	100.0

Table 6. Total sink gillnet catch from mixed sharks targeted sets by species and species disposition in order of decreasing abundance for all observed trips, 2015. Catch disposition is by percent kept (Kept %), percent discarded alive (D.A. %), and percent discarded dead (D.D. %).

		Total Number	Kept	D.A.	D.D.
Species Caught	Common Name	Caught	%	<b>%</b>	%
Rhizoprionodon terraenovae	Atlantic sharpnose shark	665	98.7	1.1	0.3
Carcharhinus acronotus	Blacknose shark	286	100.0	0.0	0.0
Mustelus canis	Smooth dogfish	62	100.0	0.0	0.0
Carcharhinus brevipinna	Spinner shark	53	0.0	92.5	7.6
Raja eglanteria	Clearnose skate	32	0.0	100.0	0.0
Scyphozoa	Jellyfish	27	0.0	100.0	0.0
Sphyrna tiburo	Bonnethead shark	14	100.0	0.0	0.0
Menticirrhus americanus	Southern kingfish	12	100.0	0.0	0.0
Carcharhinus limbatus	Blacktip shark	8	0.0	100.0	0.0
Asteroidea	Sea stars	7	0.0	100.0	0.0
Sphyrna lewini	Scalloped hammerhead shark	7	0.0	28.6	71.4
Rachycentron canadum	Cobia	5	60.0	40.0	0.0
Carcharhinidae	Requiem shark family	4	0.0	100.0	0.0
Echinodermata	Sea urchins	4	0.0	100.0	0.0
Carcharhias taurus	Sand tiger shark	3	0.0	100.0	0.0
Carcharhinus isodon	Finetooth shark	3	100.0	0.0	0.0
Anthozoa	Coral	2	0.0	0.0	100.0
Bagre marinus	Gafftopsail catfish	2	100.0	0.0	0.0
Carcharhinus plumbeus	Sandbar shark	2	0.0	100.0	0.0
Paralichthys lethostigma	Southern flounder	2	100.0	0.0	0.0
Squatina dumeril	Atlantic angel shark	2	0.0	100.0	0.0
Alosa sp.	Shads	1	0.0	0.0	100.0
Carcharhinus leucas	Bull shark	1	0.0	0.0	100.0
Galeocerdo cuvier	Tiger shark	1	0.0	100.0	0.0
Mollusca	Molluscs	1	0.0	100.0	0.0

Table 7. Estimated shark catch by weight (kg), back-calculated from estimated lengths of all sharks observed caught in sink and strike (king mackerel) gillnet gear by target, 2015.

Target Species	Species Caught	Common Name	Total Number Caught	kg	%
King mackerel	Carcharhinus limbatus	Blacktip shark	1	53.95	100.0
		Total	1	53.95	-
Spanish mackerel	Rhizoprionodon terraenovae	Atlantic sharpnose shark	102	95.97	27.0
	Sphyrna tiburo	Bonnethead shark	43	37.71	10.6
	Carcharhinus limbatus	Blacktip shark	11	54.84	15.4
	Mustelus canis	Smooth dogfish	9	10.72	3.0
	Carcharhinus plumbeus	Sandbar shark	6	119.76	33.7
	Carcharhinus brevipinna	Spinner shark	2	26.52	7.5
	Carcharhinus acronotus	Blacknose shark	1	0.50	0.1
	Carcharhinus isodon	Finetooth shark	1	4.31	1.2
	Carcharhinus obscurus	Dusky shark	1	5.43	1.5
		Total	176	355.76	-
Southern kingfish	Rhizoprionodon terraenovae	Atlantic sharpnose shark	51	74.39	62.4
	Squalus acanthias	Spiny dogfish	28	35.90	30.1
	Mustelus canis	Smooth dogfish	12	8.83	7.4
	Carcharhinus limbatus	Blacktip shark	1	0.05	0.0
		Total	92	119.17	-
Spiny dogfish	Squalus acanthias	Spiny dogfish	2145	3579.87	86.1
	Carcharhinus plumbeus	Sandbar shark	64	264.40	6.4
	Mustelus canis	Smooth dogfish	31	17.50	0.4
	Sphyrna lewini	Scalloped hammerhead shark	13	61.87	1.5
	Carcharhias taurus	Sand tiger shark	10	203.44	4.9
	Rhizoprionodon terraenovae	Atlantic sharpnose shark	6	4.01	0.1
	Squatina dumeril	Atlantic angel shark	5	7.45	0.2
	Carcharhinus brevipinna	Spinner shark	2	14.33	0.3
	Galeocerdo cuvier	Tiger shark	1	3.28	0.1
	Sphyrna tiburo	Bonnethead shark	1	0.07	0.0
		Total	2278	4156.24	-
Mixed teleosts	Rhizoprionodon terraenovae	Atlantic sharpnose shark	192	149.14	63.9
	Sphyrna tiburo	Bonnethead shark	6	1.57	0.7
	Carcharhinus limbatus	Blacktip shark	4	19.58	8.4
	Carcharhias taurus	Sand tiger shark	2	56.29	24.1
	Carcharhinus acronotus	Blacknose shark	1	2.63	1.1

	Carcharhinus isodon	Finetooth shark	1	4.31	1.8
		Total	206	233.51	-
Mixed sharks	Rhizoprionodon terraenovae	Atlantic sharpnose shark	665	1771.21	22.4
	Carcharhinus acronotus	Blacknose shark	286	1843.46	23.3
	Mustelus canis	Smooth dogfish	62	41.18	0.5
	Carcharhinus brevipinna	Spinner shark	53	3550.71	44.8
	Sphyrna tiburo	Bonnethead shark	14	20.25	0.3
	Carcharhinus limbatus	Blacktip shark	8	115.34	1.5
	Sphyrna lewini	Scalloped hammerhead shark	7	68.65	0.9
	Carcharhinidae	Requiem shark family	4	152.81	1.9
	Carcharhias taurus	Sand tiger shark	3	103.52	1.3
	Carcharhinus isodon	Finetooth shark	3	35.50	0.4
	Carcharhinus plumbeus	Sandbar shark	2	9.69	0.1
	Squatina dumeril	Atlantic angel shark	2	7.86	0.1
	Galeocerdo cuvier	Tiger shark	1	42.90	0.5
	Carcharhinus leucas	Bull shark	1	155.94	2.0
		Total	1111	7919.01	-

Table 8. Estimated catch by weight (kg) of commercially important teleosts, back-calculated from estimated lengths of all individuals observed caught in sink and strike (king mackerel) gillnet gear by target, 2015.

			<b>Total Number</b>	r
<b>Target Species</b>	Species Caught	<b>Common Name</b>	Caught	kg
King mackerel	Scomberomorus cavalla	King mackerel	8801	30415.55
	Scomberomorus maculatus	Spanish mackerel	1	0.88
Spanish mackerel	Scomberomorus maculatus	Spanish mackerel	6741	6051.53
	Brevoortia tyranus	Atlantic menhaden	1263	273.04
	Pomatomus saltatrix	Bluefish	1158	1331.70
	Chloroscombrus chrysurus	Atlantic bumper	326	151.08
	Peprilus triacanthus	Atlantic butterfish	27	1.78
	Menticirrhus americanus	Southern kingfish	21	16.41
	Cynoscion regalis	Weakfish seatrout	17	7.13
	Leiostomus xanthurus	Spot	7	0.40
	Scomberomorus cavalla	King mackerel	3	2.14
	Micropogonias undulatus	Atlantic croaker	1	0.04
	Rachycentron canadum	Cobia	1	1.00
Southern kingfish	Menticirrhus americanus	Southern kingfish	2068	389.19
	Brevoortia tyranus	Atlantic menhaden	1474	475.03
	Peprilus triacanthus	Atlantic butterfish	1287	85.02
	Micropogonias undulatus	Atlantic croaker	506	78.77
	Larimus fasciatus	Banded drum	80	3.85
	Leiostomus xanthurus	Spot	67	3.80
	Pomatomus saltatrix	Bluefish	39	40.52
	Cynoscion regalis	Weakfish seatrout	35	18.40
	Euthynnus alletteratus	Little tunny	22	148.98
	Scomberomorus maculatus	Spanish mackerel	3	2.65
Spiny dogfish	Brevoortia tyranus	Atlantic menhaden	4	8.21
	Lophius sp.	Monkfish anglerfish	2	3.03
Mixed teleost	Pomatomus saltatrix	Bluefish	641	779.78
	Scomberomorus maculatus	Spanish mackerel	289	254.97
	Chloroscombrus chrysurus	Atlantic bumper	252	15.11
	Euthynnus alletteratus	Little tunny	47	66.14
	Scomberomorus cavalla	King mackerel	45	47.16
	Rachycentron canadum	Cobia	5	31.82
	Chaetodipterus faber	Spadefish	3	0.34

	Menticirrhus americanus	Southern kingfish	3	0.08
Mixed sharks	Menticirrhus americanus	Southern kingfish	12	1.55
	Rachycentron canadum	Cobia	5	4.98

Table 9. Average size (fork length, FL) and standard deviation (S.D.) of sharks measured for all observed sink and strike (king mackerel) gillnet trips by target, 2015.

Target	Species		Avg FL		
		Common Name	n	(cm)	S.D.
King mackerel	Rhizoprionodon terraenovae	Atlantic sharpnose shark	3	53.33	3.5
	Sphyrna tiburo	Bonnethead shark	1	58	0
Spanish mackerel	Rhizoprionodon terraenovae	Atlantic sharpnose shark	33	52.9	13.0
	Carcharhinus limbatus	Blacktip shark	7	84.3	4.4
	Mustelus canis	Smooth dogfish	7	53.1	12.0
	Carcharhinus plumbeus	Sandbar shark	4	55	8.5
	Sphyrna tiburo	Bonnethead shark	2	85.5	25
	Isurus oxyrinchus	Shortfin mako shark	1	35	0
	Carcharhinus acronotus	Blacknose shark	1	56	0
	Carcharhinus brevipinna	Spinner shark	1	62	0
Southern kingfish	Mustelus canis	Smooth dogfish	3	51	3.6
	Carcharhinus limbatus	Blacktip shark	1	26	0
Spiny dogfish	Squalus acanthias	Spiny dogfish	30	60.8	5.5
	Carcharhinus plumbeus	Sandbar shark	24	67.3	6.8
	Mustelus canis	Smooth dogfish	17	52.7	5.3
	Rhizoprionodon terraenovae	Atlantic sharpnose shark	6	55.2	3.8
	Squatina dumeril	Atlantic angel shark	3	56	15
	Galeocerdo cuvier	Tiger shark	1	70	0
	Sphyrna tiburo	Bonnethead shark	1	58	0
Mixed teleosts	Rhizoprionodon terraenovae	Atlantic sharpnose shark	57	52.5	4.3
	Carcharhinus limbatus	Blacktip shark	4	83	6.4
	Sphyrna tiburo	Bonnethead shark	1	58	0
Mixed sharks	Carcharhinus acronotus	Blacknose shark	160	93.1	6.4
	Rhizoprionodon terraenovae	Atlantic sharpnose shark	64	70.4	3.7
	Mustelus canis	Smooth dogfish	20	55.3	7.6
	Sphyrna tiburo	Bonnethead shark	15	75.0	9.7
	Menticirrhus americanus	Southern kingfish	11	24.5	3.1
	Sphyrna lewini	Scalloped hammerhead shark	6	78.0	18.2
	Carcharhinus isodon	Finetooth shark	2	110	5.7

Table 10. Average size (fork length, FL) and standard deviation (S.D.) of non-sharks measured for all observed sink and strike (king mackerel) gillnet trips by target, 2015, where sample size  $\geq$  5.

				Avg FL		
Target	Species	<b>Common Name</b>	n	(cm)	S.D.	
King mackerel	Scomberomorus cavalla	King mackerel	58	76.0	8.1	
C	C 1 1 1	Cuoniale menalemal	720	42.4	6.0	
Spanish mackerel	Scomberomorus maculatus	Spanish mackerel	728	42.4	6.8	
	Pomatomus saltatrix	Bluefish	179	34.9	3.4	
	Brevoortia tyranus	Atlantic menhaden	69	21.9	3.1	
	Brevoortia sp.	Menhadens	48	25.3	4.2	
	Caranx crysos	Bluerunner jack	34	25.9	2.3	
	Peprilus alepidotus	Harvestfish	26	12.8	2.0	
	Peprilus triacanthus	Atlantic butterfish	15	13.4	2.8	
	Cynoscion nothus	Silver seatrout	14	27.7	3.4	
	Menticirrhus americanus	Southern kingfish	13	31.2	2.7	
	Trachinotus carolinus	Florida pompano	12	24.2	2.7	
	Calamus arctifrons	Grass porgy	9	19.9	1.8	
	Cynoscion regalis	Weakfish seatrout	8	37.5	5.0	
	Leiostomus xanthurus	Spot	6	22.2	2.2	
Southern kingfish	Menticirrhus americanus	Southern kingfish	312	29.6	4.4	
	Peprilus triacanthus	Atlantic butterfish	115	16.5	4.2	
	Micropogonias undulatus	Atlantic croaker	67	26.7	3.8	
	Brevoortia tyranus	Atlantic menhaden	60	29.5	2.9	
	Leiostomus xanthurus	Spot	54	24.5	2.3	
	Pomatomus saltatrix	Bluefish	37	33.7	3.1	
	Euthynnus alletteratus	Little tunny	22	67.8	3.7	
	Cynoscion regalis	Weakfish seatrout	20	36.0	4.8	
	Peprilus alepidotus	Harvestfish	7	15.1	0.7	
Missa d Asla a sta	T.: -1: 1	Atlantia autlagafish	0.1	70.4	5.2	
Mixed teleosts	Trichiurus lepturus	Atlantic cutlassfish	81	78.4	5.3	
	Caranx crysos	Bluerunner jack	50	26.8	2.3	
	Scomberomorus maculatus	Spanish mackerel	32	42.8	4.7	
	Euthynnus alletteratus	Little tunny	29	43.0	1.3	
	Pomatomus saltatrix	Bluefish	27	37.2	1.2	
	Scomberomorus cavalla	King mackerel	25	61.3	4.9	
	Rachycentron canadum	Cobia	5	77.8	4.7	
Mixed sharks	Menticirrhus americanus	Southern kingfish	11	24.5	3.1	

Figure 1. Distribution of observed strike gillnet sets targeting king mackerel, *Scomberomorus cavalla*, 2015 (n=5 sets).

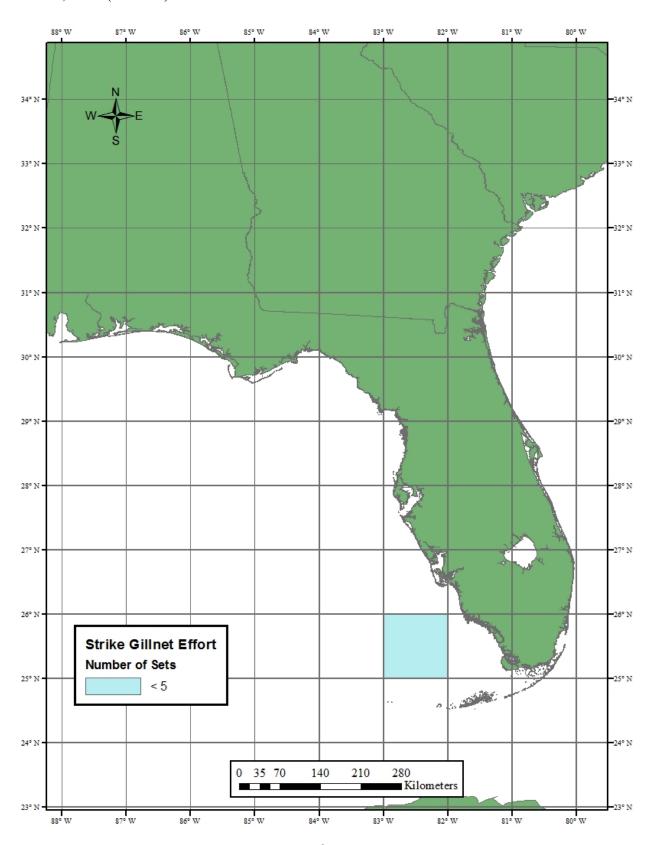


Figure 2. Distribution of observed sink gillnet sets targeting Spanish mackerel, *Scomberomorus maculatus*, 2015 (n=131 sets).

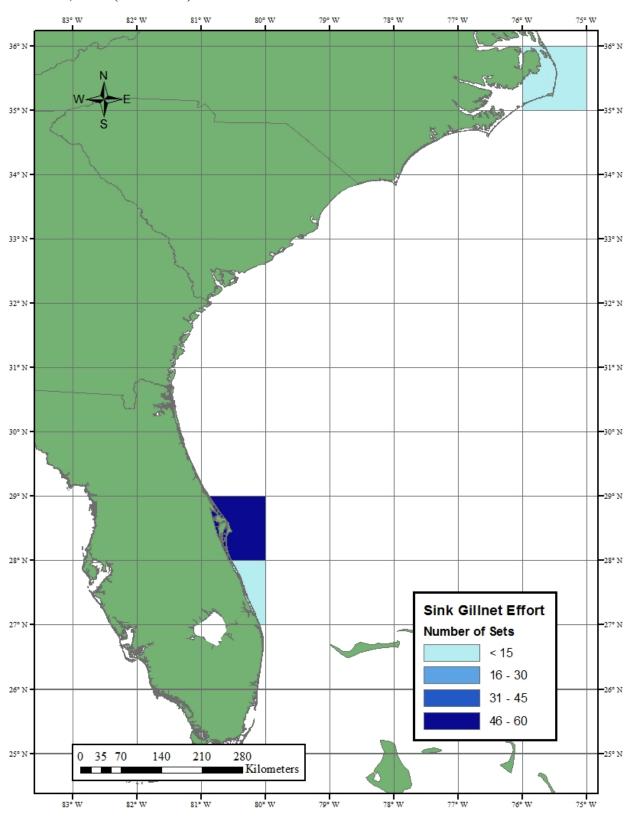
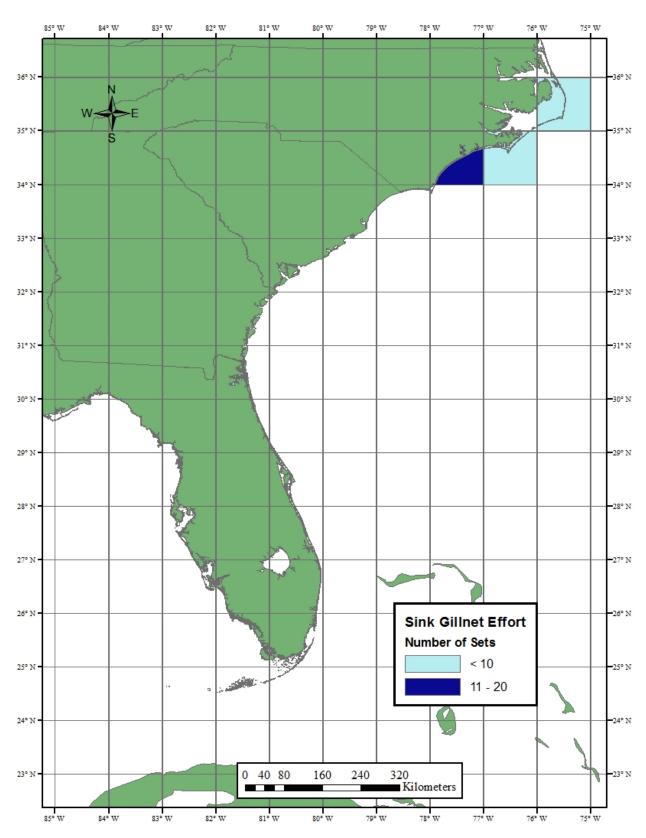


Figure 3. Distribution of observed sink gillnet sets targeting southern kingfish, 2015 (n=34 sets).



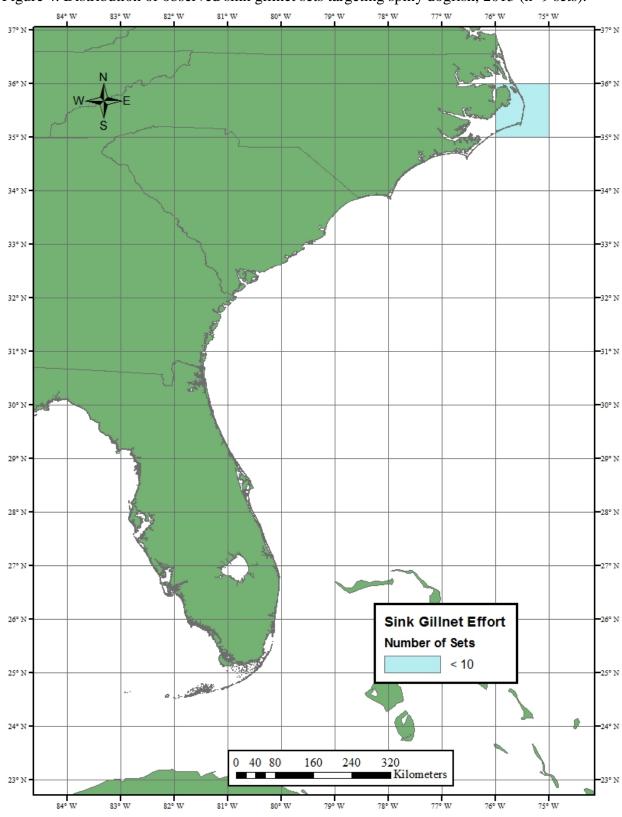


Figure 4. Distribution of observed sink gillnet sets targeting spiny dogfish, 2015 (n=9 sets).

80° W 36° N 35° N -35° N 34° N −34° N 33° N --33° N 32° N --32° N 31° N --31° N 30° N -−30° N -29° N 28° N -28° N 27° N Sink Gillnet Effort 26° N −26° N **Number of Sets** < 5 25° N −25° N 6 - 15 o iversity 24° N 0 40 80 160 240 320 23° N Kilometers 84° W 82° W 81° W 80° W 78° W 77° W 76° W 75° W 85° W 79° W

Figure 5. Distribution of observed sink gillnet sets targeting mixed teleosts, 2015 (n=24 sets).